Features

Regulated Converter

- Wide input range 85-264VAC
- Standby mode optimized PSU (ENER Lot 6)
- Ultra-high efficiency over entire load range
- Operating temperature range: -40°C to +80°C
- Overvoltage and overcurrent protected
- EMC compliant without external components
- No load power consumption < 75mW

Description

The RAC15-K series are highly efficient PCB-mount power conversion modules with ultra-low energy losses especially in light load conditions, making them a benchmark for always-on and standby mode operations, which are typically coming along with IoT and smart applications. The power supply units cover worldwide mains input range of 85VAC up to 264VAC and come with international safety certifications for industrial, AV and ITE as well as household standards. These AC/DC modules operate in a temperature range of -40°C to +80°C and offer fully protected single or dual outputs as well as EMC class B compliance without the need of any external components.

Selection Guide						
Part Number	Input Voltage Range	Output Voltage	Output Current	Efficiency typ (1)	Max. Capacitive Load ⁽²⁾	
	[VAC]	[VDC]	[mA]	[%]	[μ F]	
RAC15-05SK	85-264	5	3000	84	10000	

Note1: Efficiency is tested at 230VAC input and constant resistive load at +25°C ambient

Note2: Max Cap Load is tested at nominal input and full resisitive load

RECO AC/DC Converter

RAC15-K

15 Watt **Single Output**



















IEC62368-1 pending EN62368-1 certified UL62368-1 certified CAN/CSA-C22.2 No. 62368-1-14 certified EN/IEC60335 pending **CB** Report pending

Model Numbering



Ordering Examples:

RAC15-05SK 5Vout

Single Output

standard THT version



CODICO GmbH

Zwingenstraße 6-8, 2380 Perchtoldsdorf, Austria Telefon: +43 1 86 305-0, Fax: +43 1 86 305-5000 office@codico.com, www.codico.com FN 436940i, Landesgericht Wr. Neustadt

Zertifiziert nach ISO 9001:2015



Series

Specifications (measured @ Ta= 25°C, nom. Vin, full load and after warm-up unless otherwise stated)

BASIC CHARACTERISTICS					
Parameter	Condition		Min.	Тур.	Max.
Internal Input Filter					Pi typ
Input Voltage Range (3,4)	nom. Vin = 230VAC		85VAC 120VDC	230VAC	264VAC 370VDC
Input Current	115VAC 230VAC				0.40A 0.35A
Inrush Current	cold start at +25°C	115VAC 230VAC			20A 40A
No load Power Consumption	230VAC			40mW	
ErP Lot 6 Standby Mode Conformity (Output Load Capability)	Input Power	0.5W 1.0W 2.0W			0.3W 0.7W 1.6W
Input Frequency Range	AC Input		47Hz		63Hz
Minimum Load			0%		
Power Factor	115VAC 230VAC		0.6 0.5		
Start-up Time				150ms	
Rise Time				40ms	
Hold-up Time	115VAC 230VAC			15ms 90ms	
Internal Operating Frequency					100kHz
Output Ripple and Noise (5)	20MHz	BW		100mVp-p	

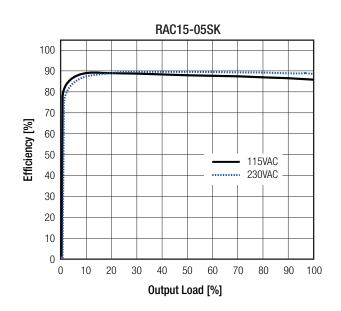
Notes:

Note3: The products were submitted for safety files at AC-Input operation $\begin{tabular}{ll} \end{tabular} \begin{tabular}{ll} \end{tabula$

Note4: Refer to line derating graph on page 4

Note5: Measurements are made with a $1.0\mu F$ MLCC across output (low ESR)

Efficiency vs. Load



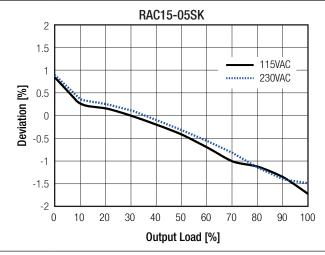


Series

Specifications (measured @ Ta= 25°C, nom. Vin, full load and after warm-up unless otherwise stated)

REGULATIONS				
Parameter	Condition	Value		
Output Accuracy		±2.0% typ.		
Line Regulation		±1.0% typ.		
Load Regulation	10% to 100% load	1.0% typ.		
Transient Response	25% load step change	4.0% max.		
	recovery time	500μs typ.		





PROTECTIONS				
Parameter	Т	Type		
Input Fuse (6)	int	ernal	T3.15A, slow blow type	
Short Circuit Protection (SCP)	below	100mΩ	hiccup, auto recovery	
Over Voltage Protection (OVP)			150% - 195%, latch off mode	
Over Current Protection (OCP)			150% - 195%, latch off mode	
Over Voltage Category			OVCII	
Isolation Voltage (7)	I/D to O/D	tested for 1 minute	4kVAC	
Isolation Resistance	I/P to O/P	Isolation Voltage 500VDC	1 G Ω min.	
Isolation Capacitance	100k	Hz/0.1V	100pF max.	
Insulation Grade			reinforced	
Leakage Current			0.25mA max.	

Notes:

Note6: Refer to local wiring regulations if input over-current protection is also required

Note7: For repeat Hi-Pot testing, reduce the time and/or the test voltage

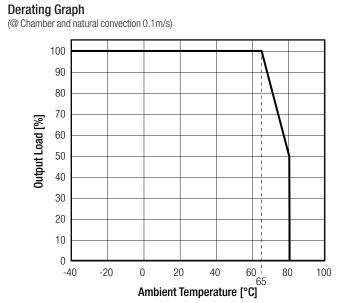
ENVIRONMENTAL				
Parameter	Cond	ition	Value	
Operating Temperature Dange	natural convection 0.1m/s	full load	-40°C to +65°C	
Operating Temperature Range	natural convection o. m/s	refer to derating graph	-40°C to +80°C	
Maximum Case Temperature	230	VAC	+95°C	
Temperature Coefficient			0.05%/K	
Operating Altitude			3000m	
Operating Humidity	non-con	densing	20% - 90% RH max.	
Pollution Degree			PD2	
Vibration	according to M	MIL-STD-202G	10-500Hz, 2G 10min./1cycle, period 60min. along x,y,z axes	
continued on next page				

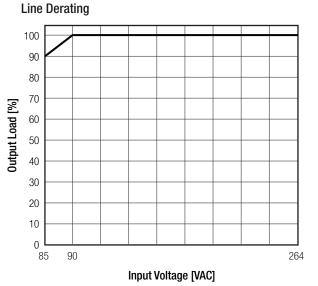


Series

Specifications (measured @ Ta= 25°C, nom. Vin, full load and after warm-up unless otherwise stated)

Parameter	Condition	Value
Decign Lifetime	+25°C	300 x 10 ³ hours
Design Lifetime	+55°C	40 x 10 ³ hours
MTBF	according to MIL-HDBK-217F, G.B.	>450 x 10 ³ hours





SAFETY AND CERTIFICATIONS		
Certificate Type (Safety)	Report / File Number	Standard
Audio/Video, information and communication technology equipment -	F224736	UL62368-1, 2nd Edition, 2014
Safety requirements	EZZ4730	CAN/CSA C22.2 Nr. 62368-1-14, 2nd Ed. 2014
Audio/Video, information and communication technology equipment - Safety requirements (CB)	pending	IEC/EN62368-1, 2nd Edition, 2014
Audio/Video, information and communicationy technology equipment - Safety requirements (LVD)	E491408-A6002-CB-1	EN62368-1, 2nd Edition, 2014 + A11:2017
Household and similar electrical appliances - Safety - Part 1: General requirements	pending	EN/IEC60335-1:2012+A11:2014
RoHs 2		RoHS-2011/65/EU
EMC Compliance	Condition	Standard / Criterion
Low voltage power supplies, d.c. output Part 3: Electromagnetic compatibility (EMC)		EN61204-3:2000, Class B
Electromagnetic compatibility of multimedia equipment - Emission requirements		EN55032:2015, Class B
Electromagnetic compatibility of household appliances, electric tools and similar ap-		EN55014-2:2015 + 1:2017
paratus - Emission Requirements		EN35014-2.2013 + 1.2017
Information technology equipment - Immunity characters - Limits and methods of measurement		EN55024:2010+A1:2015
ESD Electrostatic discharge immunity test	Contact: ±4.0kV	EN61000-4-2:2009, Criteria B
Radiated, radio-frequency, electromagnetic field immunity test		EN61000-4-3:2006 + A2:2010, Criteria B
Fast Transient and Burst Immunity	AC In Port: ±1.0kV	EN61000-4-4, Criteria B
Surge Immunity	AC In Port: L-N ±1.0kV	EN61000-4-5:2014, Criteria B
Immunity to conducted disturbances, induced by radio-frequency fields	AC Power Port: 3V	EN61000-4-6:2014, Criteria A
Power Magnetic Field Immunity		EN61000-4-8:2010, Criteria A
Voltage Dips and Interruptions	Voltage Dips 30%	EN61000-4-11:2004, Criteria C
	Voltage Dips 60%	EN61000-4-11:2004, Criteria C
	Voltage Interruptions > 95%	EN61000-4-11:2004, Criteria C
Limits of Voltage Fluctuations & Flicker		EN61000-3-3:2013



Series

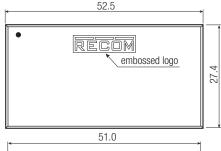
Specifications (measured @ Ta= 25°C, nom. Vin, full load and after warm-up unless otherwise stated)

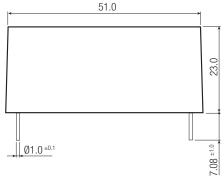
DIMENSION AND PHYSICAL CHARACTERISTICS				
Parameter	Туре	Value		
	case	black plastic, (UL94V-0)		
Meterial	potting	silicone, (UL94V-0)		
Material	PCB	FR4, (UL94V-0)		
	baseplate	plastic, (UL94V-0)		
Dimension (LxWxH)		52.5 x 27.4 x 23.0mm		
Weight		60g typ.		

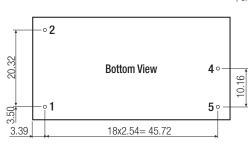
Dimension Drawing (mm)

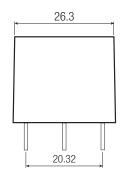















Pinning	information
Pin #	Qingle

Pin #	Single	
1	VAC in (N)	
2	VAC in (L)	
4	-Vout	
5 +Vout		

Tolerance: $xx.x = \pm 0.5mm$ $xx.xx = \pm 0.25mm$

PACKAGING INFORMATION				
Parameter	Туре	Value		
Packaging Dimension (LxWxH)	tube	490.0 x 56.0 x 40.0mm		
Packaging Quantity		15pcs		
Storage Temperature Range		-40°C to +85°C		
Storage Humidity	non-condensing	20% to 90% RH max.		

The product information and specifications may be subject to changes even without prior written notice. The product has been designed for various applications; its suitability lies in the responsibility of each customer. The products are not authorized for use in safety-critical applications without RECOM's explicit written consent. A safety-critical application is an application where a failure may reasonably be expected to endanger or cause loss of life, inflict bodily harm or damage property. The applicant shall indemnify and hold harmless RECOM, its affiliated companies and its representatives against any damage claims in connection with the unauthorized use of RECOM products in such safety-critical applications.