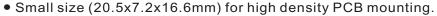


Miniature Power Relay

SRC-Series





- •10A contact switching capability.
- High breakdown voltage: 4000V (between coil and contact).
- Compliance with RoHS and the requirements for White Goods
- Compliance with IEC60335-1



Safety Approval

UL, C-UL File No.: E179745 TUV File No.: R50252208

CQC File No.: CQC13002089945

VDE File No.: 40045446

Contact Capacity

Model	SRC	SRCH
Nominal switching capacity (res. load)	5A 277VAC	7A 277VAC
Max. switching current	10A	10A
Max. switching voltage	277VAC	277VAC
Max. switching power	2770VA	2770VA

Characteristic Data

Contact material	Silver alloy				
Initial contact resistance (at 6VDC 1A)	100mΩ Max.				
Operate time (at nominal volt.)	20msec. Max.				
Release time (at nominal volt.)	10msec. Max.				
Initial insulation resistance	1,000MΩ Min.(DC500V)				
	Between open contacts: AC750V 50/,60Hz1min.				
Initial dielectric strength	Between coil and contact: AC4,000V, 50/60Hz 1min.				
VIII - 11 - 11 - 11 - 11 - 11 - 11 - 11	Destructive	10~55Hz at double amplitude of 1.5 mn			
Vibration resistance	Functional 10 ~ 55Hz at double amplitude of 1.5 mm				
Shock resistance	Destructive	100G Min.			
SHOCK resistance	Functional	10G Min.			
	Mechanical (at 10,800 ops./h)	10,000,000			
Endurance (operations)	Electrical (at 360 ops./h)	5A 277VAC: 100,000 SRC 7A 277VAC: 100,000 SRCH			
Ambient temperature	-40°C ~ +105°C (no condensation)				
Unit weight	Approx. 3.9 g				

Coil Data (at 20°C)

Nominal voltage (VDC)	Nominal operating current ± 10% (mA)	Coil resistance ± 10% (Ω)	Max. allowable voltage	Pick-up voltage (Max.)	Drop-out voltage (Min.)	Nominal operating power		
5	40.00	125						
6	33.33	180			5 % of nominal voltage	_		
9	22.22	405	130 % of nominal voltage	75 % of nominal		.Approx 0.20W		
12	16.67	720						
18	11.11	1,620	voitage	voltage				
24	8.57	2,880						

Coil Data (at 20°C)

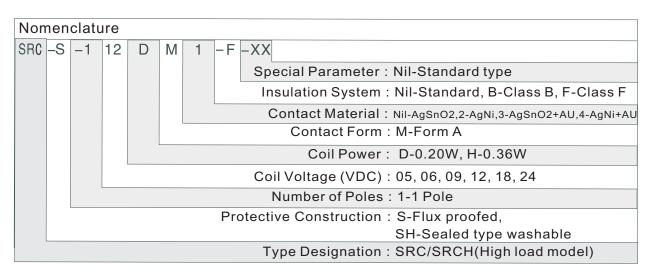
Nominal voltage (VDC)	Nominal operating current ± 10% (mA)	Coil resistance ± 10% (Ω)	Max. allowable voltage	Pick-up voltage (Max.)	Drop-out voltage (Min.)	Nominal operating power	
5	72.00	69					
6	60.00	100	130 % of nominal voltage				
9	40.00	225		nominal	75 % of	5 % of	.Approx
12	30.00	400			nominal	nominal	
18	20.00	900			voltage	voltage	voltage
24	15.00	1,600					

Safety Approval Ratings

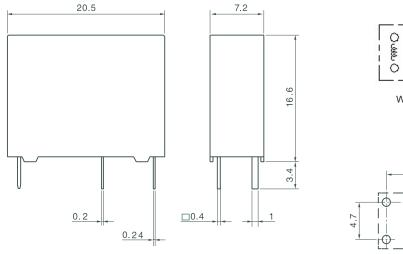
(Note: More detail of approval ratings, please refer to the safety certification)

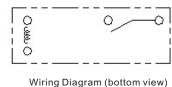
Approval	CQC		UL/CUL		TUV		VDE	
File No.	CQC13002089945		E179745		R50252208		40045446	
Approved ratings	SRC	5A 277VAC 7A 277VAC	SRC 5A 277VAC, 5A 277VAC, SRCH 7A 277VAC, 7A 277VAC, TV-3 120VAC	General Use Resistive General Use	SRC	5A 277VAC 7A 277VAC		5A 277VAC 7A 277VAC

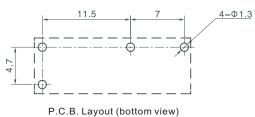
Ordering Information



Outline Dimensions, Wiring Diagram, P.C. Board Layout (unit: mm)







Unless otherwise specified:

If dimension < 1mm, tolerance: ±0.2mm; If dimension 1~5mm, tolerance: ±0.3mm; If dimension > 5mm, tolerance: ±0.4mm.

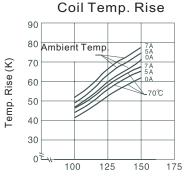
Note: 1. Extended terminal dimension is dimension before soldering.

2. Tolerance of P.C.B. layout: ±0.1mm.

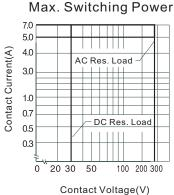
Typical Applications

- Telecommunication equipment Safety equipment
- Office equipment
- Home appliances such as air conditioner, microwave oven

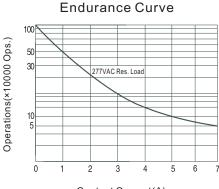
Characteristic Curves







Contact Voltage(V)



Contact Current(A)

This datasheet is the customers' reference. All the specification are subject to change without notice. We could not evaluate all the performance and all the parameters for every possible application. Thus the user should in a right position to choose the suitable product for their own application. If there is any query, please contact Sanyou for the technical service. However it is the user's responsibility to determine which product should be used only.